# INCLUDED COMPONENTS

### **TOOLS REQUIRED**

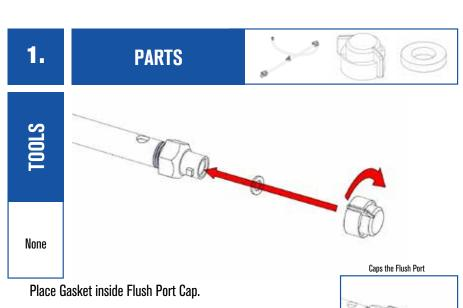


1/2" SOCKET WRENCH

#### **NOTE:**

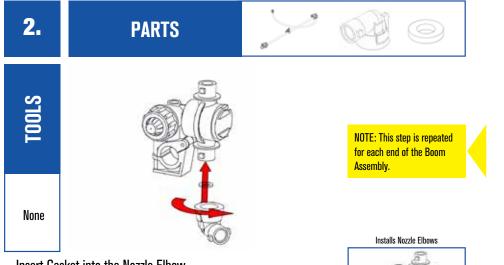
IF YOU PURCHASED A COMPLETED BROADCAST SPRAYER, FOLLOW THE SPOT SPRAYER MANUAL AND MOUNT KIT **ASSEMBLY INSTRUCTIONS BEFORE YOU COMPLETE BOOM ASSEMBLY STEPS.** 

Push onto end of Boom Assembly and twist to lock.







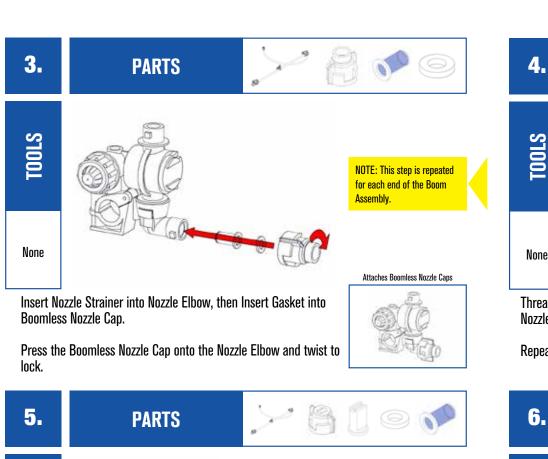


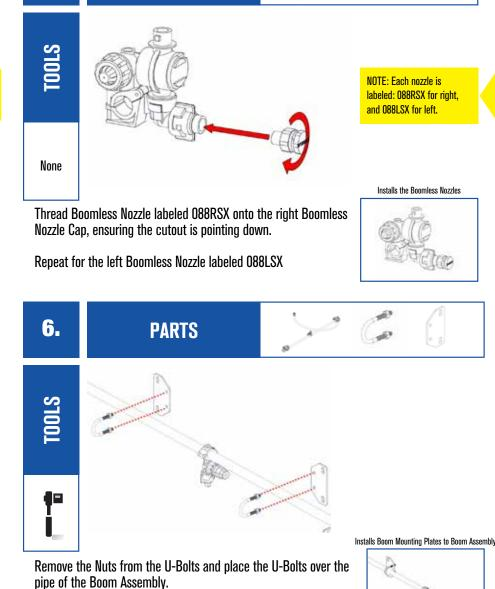
Insert Gasket into the Nozzle Elbow.

Push Nozzle Elbow onto one of the open Nozzle Assembly Ports and twist to lock.

TOOLS

None







Insert the U-Bolts through the holes in the Mounting Plates and

secure the Nuts with a Socket Wrench.

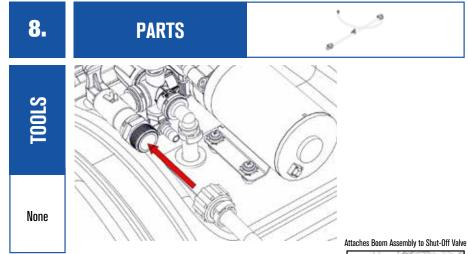
**PARTS** 






Use remaining 1" Bolts and Flange Nuts to install Boom Assembly

with Boom Upright Brackets to Mount Kit.



Locate Boom Hose and make sure there is a Washer in the end of Boom Cap.

Thread the Boom Hose to the Shut-Off Valve.



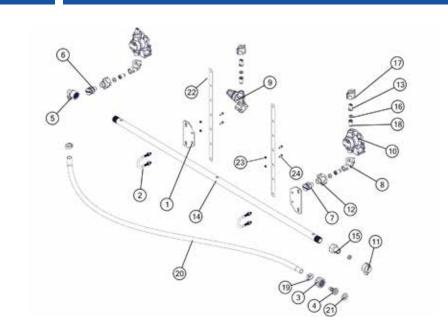
#### T.

### **SSBK-PNB BOOM TROUBLESHOOTING**

PROBLEM	CAUSE	SOLUTION	
Boom Doesn't Spray	Bad Electrical Connection	Check Battery Connections	
	Boom Shut-Off Valve	Flip On Shut-Off Valve	
Irregular Spray Pattern	Clogged Strainer	Unclog Strainer	
	Pinched Or Clogged Hose	Unpinch or Unclog Hose	
	Clogged Nozzles	Unclog Nozzles	
	Damaged Spray Nozzles	Replace Nozzles	
	No Nozzles In Boom	Install Nozzles Into Boom	
	Incorrect Nozzle Size	Replace with Correct Nozzles	
	Nozzle Facing Wrong Direction	Adjust Nozzle To Correct Designation	
Boom Leaks	Loose Fasteners	Tighten Fasteners	
	Loose Connection To Shut-Off Valve	Tighten Boom To Shut-Off Valve	
	Damaged Boom Hose	Replace Hose or Boom Kit	
Nozzles Drip After Use	No Ball Check Strainers	Install Ball Check Strainers	

#### B.

## **SSBK-PNB BREAKDOWN**



ID	Part Number	Description	Qty
1	31-100332	Boom Mount Bracket	2
2	33-103279	Mounting U-Bolts	2
3	3B34	Swivel Nut - 3/4 FGHT	1
4	3C12	Flat Seat Hose Barb - 3/8"	1
5	3EL12F	Poly Elbow - 1/2" FPT x 1/2" HB	1
6	BN2BP088LSX	No-Boom Nozzle - 088 Left	1
7	BN2BP088RSX	No-Boom Nozzle - 088 Right	1
8	G-8230022	Elbow - 90 Deg	2
9	G-8234007	Hinged Nozzle Holder - 1/2"	1
10	G-8244190	Nozzle Body - Dual	2
11	G-T00100036	Flush Port Cap	1
12	G-8253047	Boomless Nozzle Cap	2
13	G-8259494	Fan Nozzle	3

ID	Part Number	Description	Qty	
14	G-8292017	Stainless Wet Boom	1	
15	G-8294021	Boom Flush Fitting	1	
16	G-G00002020	Gasket	8	
17	G-T00100001	Fan Nozzle Cap	3	
18	NS-50	Nozzle Strainer	5	
19	SHC-H	Snapper Hose Clamp - 3/4"	2	
20	33-103622-5	Rubber Hose - 1/2" ID x 5', 13/16" OD	1	
21	W406V	Washer - 1" OD x 3/4" ID	1	
22	31-100160*	Boom Upright Brackets	2	
23	33-100113	Flange Nuts	6	
24	33-100116	Bolts - 1"	6	
* Not included with some Complete Broadcast Sprayers				