## INCLUDED COMPONENTS

## **TOOLS REQUIRED**



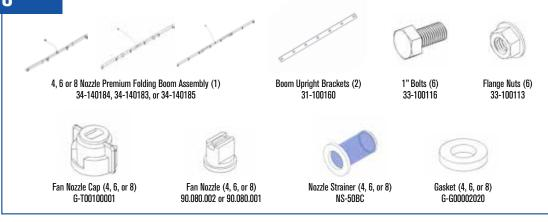


1/2" SOCKET WRENCH

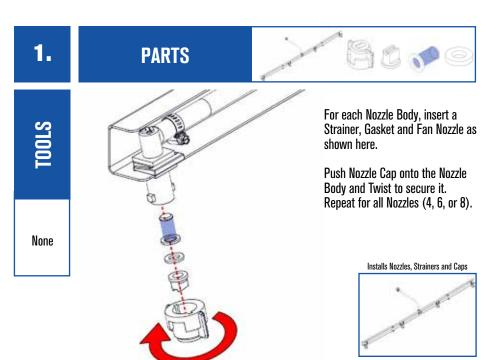
KNIFE


### NOTE:

IF YOU PURCHASED A COMPLETED BROADCAST SPRAYER, FOLLOW THE SPOT SPRAYER MANUAL AND MOUNT KIT ASSEMBLY INSTRUCTIONS BEFORE YOU COMPLETE BOOM ASSEMBLY STEPS.









## 3. **PARTS** 9 24 4 42 F **T00LS** NOTE: Use a Knife to cut zip tie from Boom Assembly to free the Boom Hose. Connects Boom Assembly to Shut-Off Valve

Locate Boom Hose and make sure there is Washer in the end of Boom Cap.

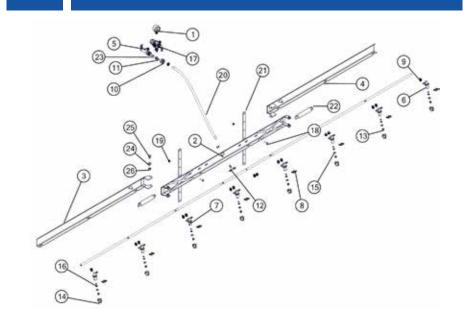
Thread the Boom Hose to the Shut-Off Valve.

# Т.

## PREMIUM BOOM TROUBLESHOOTING

PROBLEM	CAUSE	SOLUTION
Boom Doesn't Spray	Bad Electrical Connection	Check Battery Connections
	Boom Shut-Off Valve	Flip On Shut-Off Valve
Irregular Spray Pattern	Clogged Strainer	Unclog Strainer
	Pinched Or Clogged Hose	Unpinch or Unclog Hose
	Clogged Nozzles	Unclog Nozzles
	Damaged Spray Nozzles	Replace Nozzles
	No Nozzles In Boom	Install Nozzles Into Boom
	Incorrect Nozzle Size	Replace with Correct Nozzles
	Nozzle Facing Wrong Direction	Adjust Nozzle To Correct Designation
Boom Leaks	Loose Fasteners	Tighten Fasteners
	Loose Connection To Shut-Off Valve	Tighten Boom To Shut-Off Valve
	Damaged Boom Hose	Replace Hose or Boom Kit
Nozzles Drip After Use	No Ball Check Strainers	Install Ball Check Strainers

#### B. PREMIUM BOOM BREAKDOWN



ID	Part Number	Description	Qty
1	1124DAB100	Pressure Gauge	1
2	31-100400 32-100095 32-100057	420/620/820 Boom Center Section	1
3	31-100402 32-100097 32-100058	420/620/820 Boom Left Section	1
4	31-100401 32-100096 32-100059	420/620/820 Boom Right Section	1
5	34-140161	Shut-Off Valve	1
6	31-400008	L Nozzle Body - 3/8" HB	2
7	31-400009	T Nozzle Body - 3/8" HB	2/4/6
8	31-400010	Boom Nozzle Clips	4/6/8
9	SHC-F	Snapper Hose Clamps - 3/8"	10/14/18
10	3B34	Swivel Nut - 3/4" FGHT	1
11	3C38	Flat Seat Hose Barb - 3/8"	1
12	3T38	Tee - 3/8" HB	1
13	90.080.001 90.080.002	Flat Fan Nozzle - Yellow (420 & 620 Boom)/ Orange (820 Boom)	4/6/8

ID	Part Number	Description	Qty
14	G-T00100001	Fan Nozzle Caps	4/6/8
15	G-G00002020	Gasket	4/6/8
16	NS-50BC	Nozzle Strainer - 50 Mesh	4/6/8
17	33-140158	Pressure Regulator Assembly	1
18	33-100116	Bolts - 1"	6
19	33-100113	Flange Nuts	6
20	33-103153	Rubber Hose - 3/8"	1
21	31-100160 <sup>2</sup>	Boom Upright Brackets	2
22	33-103968*	Spring Extensions	2
23	W406V	Washer - 1" OD x 3/4" ID	1
24	33-103966 33-103967	Washer - 4 Nozzle .281" ID x .734" OD /6 & 8 Nozzle .34" ID x .74" OD	4
25	33-200120 33-103148	Bolts - 1/2" (420 Boom)/ Hex Bolts - 3/4" (620 & 820 Boom)	4
26	33-100187 33-100120	Nylock Nut - 1/4" (420 Boom) / 5/16" (620 & 820 Boom)	4
	* Not Included v	vith the Four Nozzle Premium Boom	